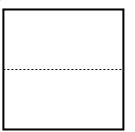

Partition and label each shape.


Ex) Split the shape into 4 equal parts and label each part.




2) Split the shape into 2 equal parts and label each part.




4) Split the shape into 3 equal parts and label each part.




6) Split the shape into 8 equal parts and label each part.




8) Split the shape into 6 equal parts and label each part.




1) Split the shape into 8 equal parts and label each part.




3) Split the shape into 6 equal parts and label each part.




5) Split the shape into 4 equal parts and label each part.



7) Split the shape into 3 equal parts and label each part.



9) Split the shape into 2 equal parts and label each part.

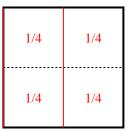


3

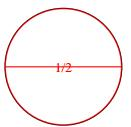
www.CommonCoreSheets.com

Partition and label each shape.

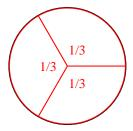
Ex) Split the shape into 4 equal parts and label each part.



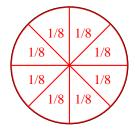
2) Split the shape into 2 equal parts and label each part.



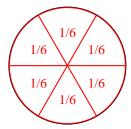
4) Split the shape into 3 equal parts and label each part.




6) Split the shape into 8 equal parts and label each part.



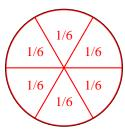
8) Split the shape into 6 equal parts and label each part.



1) Split the shape into 8 equal parts and label each part.



3) Split the shape into 6 equal parts and label each part.



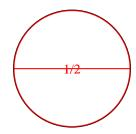
5) Split the shape into 4 equal parts and label each part.



7) Split the shape into 3 equal parts and label each part.



9) Split the shape into 2 equal parts and label each part.



3